

International Journal of Experimental Pharmacology

www.ijepjournal.com

POTENTIATING EFFECT OF VETIVERIA ZIZANIOIDES ROOT EXTRACT AND ESSENTIAL OIL ON PHENOBARBITAL INDUCED SEDATION-HYPNOSIS IN SWISS ALBINO MICE

Rajasekhar CH^{1*}, Kokila BN¹, Rakesh², Rajesh B¹

¹Department of Pharmacology, KVG Medical College, Sullia, Karnataka-574327, India. ²Department of Dravya guna, KVG Ayurvedic Medical College, Sullia, Karnataka-574327, India.

ABSTRACT

Vetiveria zizanioides (poaceae) is commonly known as Khas-Khas grass. The root of *Vetiveria zizanioides* is used as diaphoretic, refrigerant, febrifuge etc. They are useful in vitiated conditions of *pitta* and *vata*. In the present work, the sedative-hypnotic effects of two dose levels of ethanolic extract and one dose of essential oil of *Vetiveria zizanioides* root were evaluated at 150mg/kg, 250mg/kg and 2ml/kg respectively by monitoring potentiation of phenobarbital (50mg/kg i.p) induced onset of sleep and duration methods. Oral administration of the ethanolic extract (150mg, 250mg/kg, p.o.) showed significant sedation and hypnosis by decreasing time of onset of sleep and increase in total duration of sleep in swiss-albino mice(P<0.05) as compared to control whereas essential oil(2ml/kg) showed significance as compared to control and Diazepam(3mg/kg) treated groups. Significant loss of motor coordination was observed with ethanolic extract groups compared to ethanolic extracts and control groups (P<0.05). Altogether, the results of this study suggest the synergistic sedative-hypnotic effects of extract of *V.zizanioides*, and these effects are more prominent with essential oil of vetiver that could be comparable with Diazepam at sedative-hypnotic doses.

Keywords: Sedative- Hypnotic, Vetiveria zizanioides, Phenobarbital, Diazepam, essential oil.

INTRODUCTION

Sleep disturbance is amongst the most frequent health complaints at physicians' encounter popularly known as Insomnia. It is defined as persistent difficulty in falling or staying asleep that affects daytime function, can induce significant psychological and physical disorders. Thirty years ago, many such complaints were treated with hypnotic medications without further diagnostic evaluation. Since then, a distinct class of sleep and arousal disorders has been identified. Most patients engage in long term use of benzodiazepine analogues to treat insomnia. But these drugs have limited benefits with obvious side effects, such as impaired cognitive function, memory and affects general

Corresponding Author

Rajasekhar Chinta Email id: naaneeraj99@gmail.com daytime performance. In addition, long-term administration results in tolerance and dependence. Thus, there is a need of robust sedative-hypnotic compounds that have lesser side effects than benzodiazepines.

Vetiveria zizanioides is a perennial grass, commonly known as khas-khas, cultivated chiefly in Rajasthan, Uttar Pradesh, Punjab and the west coast. Since ancient times the root oil is used in obstinate vomiting, colic and flatulence. Root infusion was used as refrigerant, febrifuge, stomachic, antispasmodic, diaphoretic, stimulant. emmenagogue, astringent, blood purifier, spermatorrhoea and strangury. Previous research works describe its antibacterial [1], anti depressant, anti inflammatory, antioxidant [2], anti parasitic and antiseptic property and is regarded as the tonic for nervous system. On the basis of these considerations, this study was undertaken to evaluate the sedative-hypnotic activity of ethanolic extract and

essential oil prepared from the roots of Vetiveria zizanioides.

MATERIAL AND METHODS Plant material and extraction

The plant *V. zizanioides* was purchased from a shop at Udupi, Karnataka, India in the month of January 2007. The plant was identified and authenticated by a botanist from Nehru Memorial College, Sullia, Dakshina Kannada, India and voucher specimen (No. DG-11: 28/7/2013) was kept for future reference at Dravya Guna department, KVG Ayurvedic Medical College, Sullia, Karnataka. The underground root was dried under the shade and mechanically powdered, which was then subjected to successive extraction in a Soxhlet apparatus using 70% ethanol at 80°C temperature. The yield of ethanolic extract was collected and evaporated on water bath. The dry ethanolic extract was collected and stored in cool and dry place, which was further used for the evaluation of sedative-hypnotic activity.

Preparation of essential oil

The essential oil was obtained from powdered *Vetiveria* roots by subjecting to water-distillation for four hours using and solvent extraction (SDE) apparatus [3].

Animals

Thirty male swiss albino mice weighing around 25-33 g were procured from authorized animal breeders and suppliers in Mangalore. The animals were grouped into five and housed in polyacrylic cages $(38 \times 23 \times 10 \text{ cm})$, not more than six animals per cage. They were maintained under standard laboratory conditions; temperature $(22 \pm 2^{\circ}\text{C})$, relative humidity $(55 \pm 5 \%)$ under dark and light cycle (12/12 h), standard pellet diet and water *ad libitum*. The mice were allowed to acclimatize in laboratory conditions for 12 days before commencement of experiment. Current study was approved by the Institutional Animal Ethics Committee (Protocol No. 8 dated 08/07/13) and was conducted according to the regulations of Committee for the Purpose of Control and Supervision of Experiments on Animals (CPCSEA).

Drugs and treatments

Drug solutions: *Vetiveria zizanioides* extract at a concentration of 5mg/ml suspended in 2% gum acacia solution and administered as 150mg, 250mg/kg body wt, Diazepam tablets 3mg/kg; suspended in 2% gum acacia solution and the vehicle (2% gum acacia solution) were administered 1 hour prior to the test by oral gavage to respective groups.

Phenobarbital-induced hypnotic test

Potentiation of Phenobarbital induced sleeping time method was employed to study the sedative-hypnotic activity of *V.zizanioides* extract & essential oil. After 1 hour of administration of extracts, essential oil and vehicle to the respective groups, Phenobarbital (50 mg/kg, i.p) was administered to induce sleep. The interval between loss and recovery of righting reflex (return to upright position) was used as index of sedative-hypnotic effect. Once a mouse righted itself, it was placed on its back once more and allowed it to right a second time for confirmation. The time interval between injection of Phenobarbital and start of sleep was recorded as latency time [3,4].

Rota rod assembly apparatus

Rota-rod apparatus was used to determine motor coordination in all groups. It is a rotating rod; grip of mice on rotating rod is due to the muscle grip strength. A sedative-hypnotic drug decreases the grip strength & the mice may fall from the rotating rod due to the effect of drug. Loss of grip strength is measured as motor incoordination or muscle relaxant effect of drug. After 1 hour of drug dosing, animals were placed on rotating rod (13-15 rpm) for 1 min. Number of times animals that fall from rod in one minute were counted as the loss of grip strength. To measure motor in-coordination (muscle relaxant activity) of the drugs, number of animals that fall from rod in 1 min in 3 repeated cycles was compared between groups [4,5].

Statistical analysis

The sleep duration and onset data was analyzed by one-way analysis of variance (ANOVA) for independent samples followed by the post-hoc Duncan Test; spontaneous locomotor activity data was analyzed by twoway ANOVA followed by post-hoc Duncan Test. Statistical significance was set at 5% level and all the values were expressed as mean±SD.

RESULTS

Phenobarbital-induced hypnotic test

The effects of the different preparations and doses of *V.zizanioides* on sleep duration and latency time induced by Phenobarbital are shown in figure 2&3. Extract of *V.zizanioides* at the doses of 150 and 250 mg/kg significantly increased total sleep duration compared to the control (p < 0.05) and this effect is less than standard drug diazepam (3mg/kg), while essential oil (2ml/kg) significantly increased sleep duration compared to all groups and it is non-significant compared to diazepam group (P>0.05) (Table 2).

The latency time to induce sleep in *V.zizanioides* (150mg,250mg/kg) is significant compared to control whereas, it is increased compared to diazepam and *V.zizanioides* essential oil (P>0.05) (Table2), and in terms of latency time and total sleep duration *V.zizanioides* essential oil has shown comparable efficacy with standard sedative-hypnotic drug diazepam.

Motor coordination test by rota-rod assembly

The effects of the different preparations and doses

of *V.zizanoides* on motor coordination induced by Phenobarbital are shown in figure 1.

The mean of number of times the animals fall from rota-rod for groups which received *v.zizanioides* extract (150mg, 250mg/kg) was 3.2 ± 0.6 , 4.0 ± 0.2 (figure 1) which was significant compared to control(p<0.05). Standard drug

diazepam (3mg/kg) and essential oil have been shown maximum number of falls which is statistically significant compared to *v.zizanioides* extract treated and control groups. While essential oil (2ml/kg) significantly increased motor in-coordination effect compared to all groups, it is non-significant compared to diazepam (P>0.05) (Table 1).

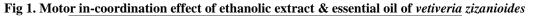
Group	Dose/kg body wt	No. of times animals failed Rota rod test in 1min/3 cycles. (Mean±SD)	
Control	Vehicle	2.4±0.2 times	
Diazepam	3mg	5.5±0.7times	
Ethanolic extract	150mg	3.2 ± 0.6 times ^{*abe}	
Ethanolic extract	250mg	4.0 ± 0.2 times ^{*ade}	
Essential oil	2 ml	5.7 ± 0.5 times ^{*acd}	

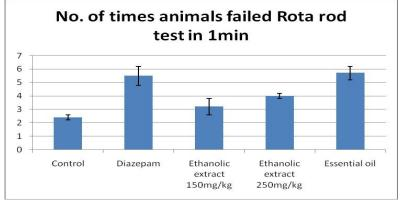
*Level of significance at 5% & P<0.05, a=Control, b=Diazepam group, c=Ethanolic extract 150mg/kg, d=Ethanolic extract 250mg/kg, e=Essential oil 2ml/kg.

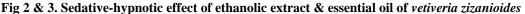
Table 2. Sedative-hypno	otic effect of ethanolic extract	& essential oil of <i>vetiveria zizanioides</i>
-------------------------	----------------------------------	---

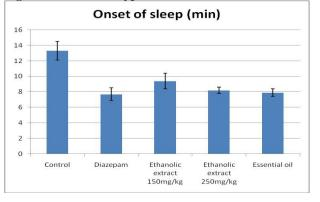
Group	Dose/kg body wt	Onset of sleep Mean±SD (min)	Sleep duration Mean±SD (min)
Control	Vehicle	13.3±1.2	21.4±3.6
Diazepam	3mg	7.7±0.8	43.8±4.1
Ethanolic extract	150mg	$9.4{\pm}1.0^{*\mathrm{abde}}$	$27.2 \pm 2.0^{*bd}$
Ethanolic extract	250mg	$8.2{\pm}0.4^{*\mathrm{abce}}$	31.3±3.3 ^{*abe}
Essential oil	2 ml	$7.9{\pm}0.5^{*acd}$	$39.5 \pm 4.5^{*acd}$

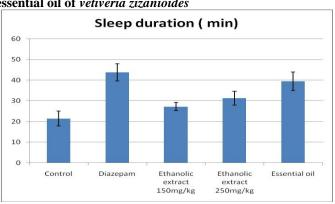
*Significant at 5% level, P<0.05, a=Control, b=Diazepam group, c=Ethanolic extract 150mg/kg, d=Ethanolic extract 250mg/kg, e=Essential oil 2ml/kg











DISCUSSION

According to per ancient ayurvedic literature, *vetiveria zizanioides* is believed to possess anticonvulsive, sedative, hypnotic and anxiolytic effects and to be useful for nervousness and as neurotonic [6-8]. Vetiver possess sedative property and has been traditionally used in aromatherapy for relieving stress, anxiety, nervous tension and insomnia [17]. In the present study, we observed the sedative and hypnotic properties of ethanolic extract and essential oil of *vetiveria zizanioides* in mice. In order to study the comprehensive effect of *V.zizanioides*, the following observations were made: sleep latency, total duration of sleep and loss of motor coordination in mice.

Diazepam is a central nervous system depressant used in the management of sleep disorders such as insomnia; these compounds have a binding site on GABA receptor type-A ionophore complex [9,10]. It decreases activity, moderates excitement, and calms the recipient. Substances like diazepam reduce the onset and increase duration of barbiturate-induced sleep and reduce exploratory activity possessing potentials as sedative [11,12].

V.zizanioides essential oil increased the time of total sleep duration in mice (Table 2) after oral administration of 2ml/kg dosages, producing sedativehypnotic effect similar to that observed with 5 mg/kg diazepam. Diazepam is a very well-known anxiolytic benzodiazepine (BZD) which produces not only anxiolyticlike effect but also sedative-hypnotic action. In this respect, V.zizanioides essential oil produced reduction in latency of sleep onset. It is generally believed that locomotor activity results from brain activation which is manifested as an excitation of central neurons involving different neurochemical mechanism and plays an important role in motor coordination. As per above mechanism, it is possible that a sedative-hypnotic agent also induces the loss of motor coordination which was well observed with V.zizanioides essential oil and alcoholic extract of V.zizanioides and it is believed that GABAergic pathway and GABAergic transmission can produce such type of profound sedation in mice [13]. The inhibitory action of GABA consists in the opening of chloride channels. This finding suggests that some constituents in V.zizanioides extract could produce facilitation of this inhibitory system.

Glutamate and GABA are quantitatively the most

important excitatory and inhibitory neurotransmitters respectively in the mammalian brain [14]. Thus, receptors for these two neurotransmitters are regarded as important targets for psychotropic drugs. In the test of Phenobarbital induced sleep in mice, the potentiated effect of V.zizanioides extract and oil in mice were represented. It not only prolonged the sleeping time but also decreased the latency of falling asleep and increased the sleep duration. V.zizanioides extract has produced hypnosis at doses of 150mg, 250mg/kg and essential oil 2ml/kg. Since the effect of Phenobarbital on the CNS involves the activation of the inhibitory GABAergic system [15,16], this finding suggests that some constituents in V.zizanioides might produce facilitation of this inhibitory system. Phytochemical studies have identified active components in this plant such as Vetiverol, Vetivone, Khusimone, Khusimol, Vetivene, Khositone, Terpenes, Benzoic acid, Tripene-4-ol, β-Humulene, Epizizianal, vetivenyl vetivenate, iso khusimol, β -vetivone, vetivazulene which are mainly responsible for sedative and hypnotic activities. It is also important to mention that only the essential oil could decrease the sleep latency time more effectively compared to ethanolic extract of V.zizanioides [17]. The total sleep duration also significantly increased with essential oil treatment compared to ethanolic extract. These results strongly suggest that the phytoconstituents responsible for sedativehypnotic effect of *V.zizanioides* are present in essential oil at high concentrations than ethanolic extract. Further chemical and pharmacological analysis of the extract & essential oil need to be conducted to isolate and characterize the active principles responsible for its sedative and hypnotic effect [18].

CONCLUSION

In conclusion, oral administration of essential oil of *V.zizanioides* induces similar sedative effects supporting its use in ayurvedic medicine. The LD50 value for the extract and oil was around 3000 mg/kg for oral administration, as determined by Kaushik D and Thripati R,[18] the extract and oil of *V.zizanioides* have good tolerance at sedative hypnotic doses. To sum up, this work represents that the ethanolic extract and essential oil of *Vetiveria zizanioides* have obvious sedative and hypnotic activity; these findings may provide pharmacological basis and comparable therapeutic efficacy with Diazepam in insomnia.

REFERENCES

- 1. Luqman S, Srivastava S, et al. Detection of Antibacterial Activity in Spent Roots of Two Genotypes of Aromatic Grass *Vetiveria zizanioides*. *Pharm biology*, 43(8), 2005.
- 2. Kim HJ, Chen F, et al. Evaluation of Antioxidant Activity of Vetiveria zizanioides oil and Identification of Its Antioxidant Constituents. *J agric foodchemistry*, 53(20), 7691–7695.
- 3. Emamphoreishi, Hamedani. Sedative-Hypnotic Activity of Extracts and Essential Oil of Coriander Seeds. *Iran J Med Sci*, 31(1), 2006, 22-27.
- 4. Vogel G. Potentiation of hexabarbital sleeping time. Drug discovery and evaluation, 12th ed, Springer, New York, 1, 2008, 704-705.

- 5. Bhadoriya U, Yadav A, et al. Hypnotic effect of essential oil and methanolic Extract of fruits of *zanthoxylum budrunga*. Int J PharmTech Res, 1(4), 1494-1498.
- 6. Tisserand R. The Art of Aromatherapy, C. W. Daniel, Essex, UK, 1993.
- 7. Lehrner J, Marwinski G, Lehr S, Johren P, Deecke L. Ambient odors of orange and lavender reduce anxiety and improve mood in a dental office. *Physiology and Behavior*, 86(1-2), 2005, 92–95.
- 8. Umezu T, Nagano K, Ito H, Kosakai K, Sakaniwa M, Morita M. Anticonflict effects of lavender oil and identification of its active constituents. *Pharmacology Biochemistry andBehavior*, 85(4), 2006, 713–721.
- 9. Huang F, Xiong Y, Xu L, Ma S, Dou C. Sedative and hypnotic activities of the ethanol fraction from *Fructus Schisandrae* in mice and rats. *Journal of Ethnopharmacology*, 110(3), 2007, 471–475.
- 10. Ruiz MH, Gutierrez, Ferrer JE, Tortoriello, Miron G, Leon. Central nervous system depressant activity of an ethyl acetate extracts from Ipomoea stans roots. *Journal of Ethnopharmacology*, 112(2), 2007, 243–247.
- 11. File SE, Wardill AG. Validity of head dipping as a measure of exploration in a modified whole board. *Psychopharmacologia*, 44(1), 1975, 53–59.
- 12. Roy Byrne PP. The GABA-benzodiazepine receptor complex: structure, function, and role in anxiety. *Journal of Clinical Psychiatry*, 66(2), 2005, 14–20.
- 13. Gottesmann C. GABA mechanisms and sleep. Neuroscience, 111(2), 2002, 231-239.
- 14. Rang HP, Dale MM, Ritter JM, Moore PK. Pharmacology, Churchill Livingstone, Edinburgh, UK, 2007.
- 15. Steinbach JH, Akk G. Modulation of GABAA receptor channel gating by pentobarbital. *Journal of Physiology*, 537(3), 2001, 715–733.
- 16. Sivam SP, Nabeshima T, Ho IK. Acute and chronic effects of pentobarbital in relation to postsynaptic GABA receptors: a study with muscimol. *Jour of Neuroscience Research*, 7(1), 1982, 37–47.
- 17. Devprakash, Sreenivasan, Subburaju. Comparative antioxidant studies of ethanol extract and fresh aqueous Extract of *vetiveria zizanioides. Int J Pharm Pharm Sci*, 3(5), 325-331.
- 18. Thripati R, Kaushik D, et al. Acute and subacute toxicity studies on vetiver oil in rats. J. Pharm. Sc, 31, 2006, 71-77.